


A SPACE TO INSPIRE & TRANSFORM


Retail & Leisure Opportunity. Up To 1,200 Sq Ft To Let.

WELCOME TO SMITHFIELD


Smithfield is currently home to over 200,000 sq ft grade A office space at 1 & 2 Smithfield, over 200 residents living in Clayworks, a 140 bed Hilton Garden Inn Hotel, a 730 space multi-storey car park and Smithfield Works a new managed workspace offering a mix of shared office spaces, hot desking, private workspaces and open space.




Say hello to Smithfield, Stoke-on-Trent's thriving new urban quarter, which when completed, will comprise 1.2 million sq ft of office, retail and hotel space.











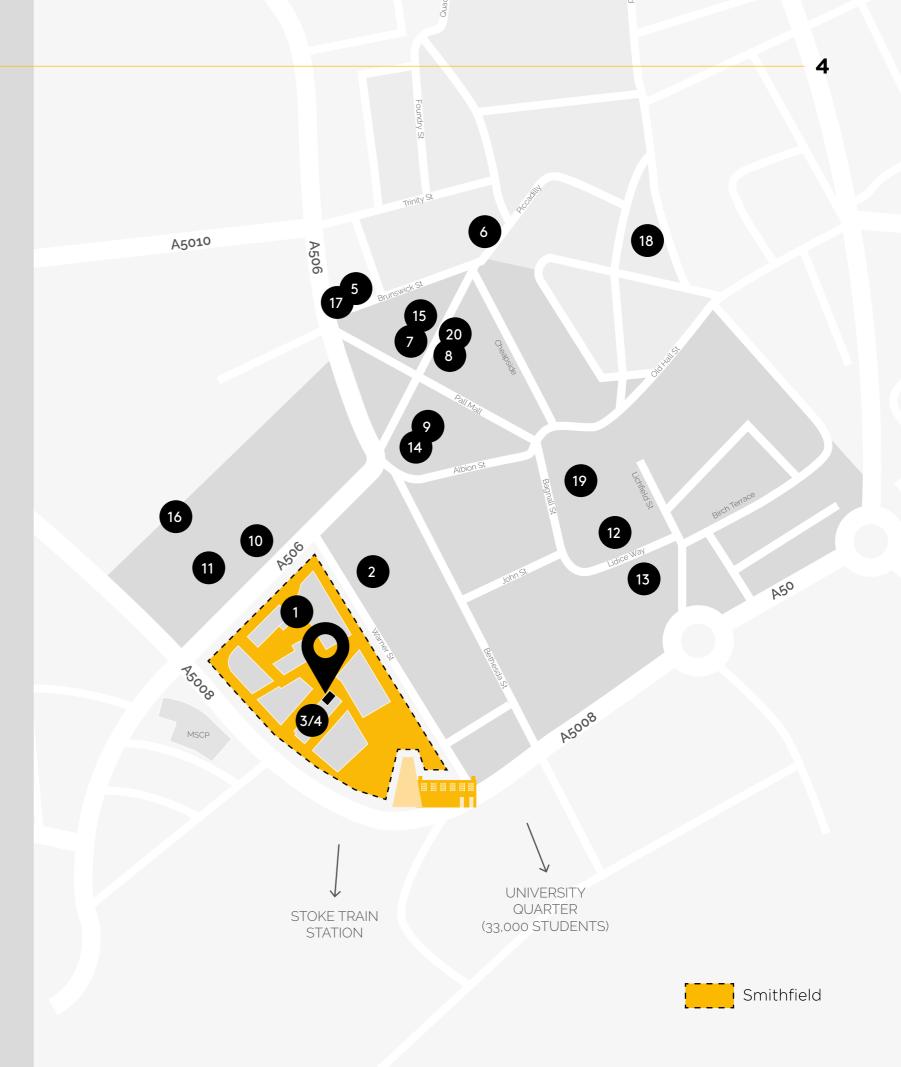
PERFECTLY PLACED

The retail/leisure opportunity is located on the ground floor of the Hilton Garden Inn 4* Hotel in the centre of the £250m Smithfield development. Right at the heart of the City Centre, Smithfield is building a community that is perfectly placed for future growth.

Smithfield is adjacent to the Cultural Quarter. The available retail unit is less than 50 meters away from the Potteries Museum & Art Gallery (PMAG) which has recently completed a multi-million pound project creating a museum gallery to house Stoke-on-Trent's iconic Spitfire, it's also on the doorstep of the Regent Theatre and the Mitchell Arts Centre.

- 2. Potteries Museum & Art Gallery
- 3. Hilton Garden Inn
- 4. Restaurant Six
- **5.** Sugarmill
- 6. Regent Theatre
- 7. Klay Pizzeria & Bar
- 8. North Kitchen & Bar
- 9. The Slamwich Club
- 10. Mitchell Arts Centre

- 11. The Underground
- **12.** Victoria Hall
- 13. Hanley Bus Station
- 14. The Quarter Cafe
- 15. La Bella Napoli
- 16. Tesco Extra
- 17. Portofino Restaurant
- **18.** Waterstones
- 19. Hanley Town Hall
- 20. Bottle Craft



WHAT'S IN THE AREA?

8

The Smithfield development brings the city together, with so much to explore on the doorstep.

















2. North Kitchen & Bar

3. Potteries Museum & Art Gallery

4. The Slamwich Club

5. Sugarmill


6. Regent Theatre

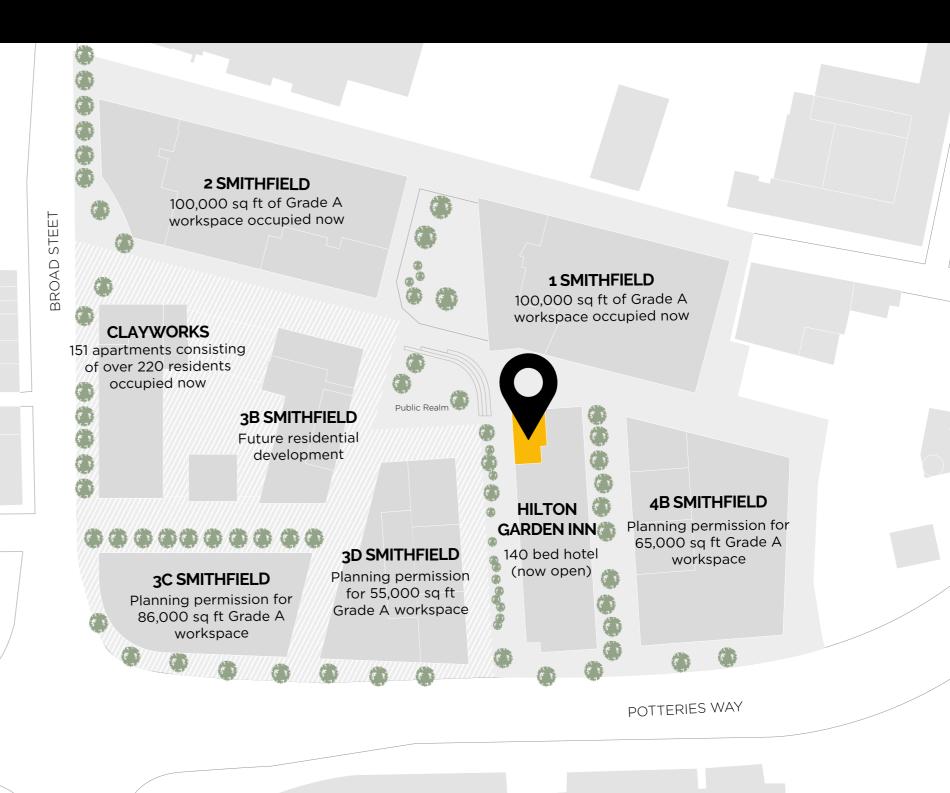
7. Klay Pizzeria & Bar

8. Hilton Garden Inn

THE LOCATION

The main entrance fronts onto the pedestrianised public realm at Smithfield which holds placemaking events throughout the year, which to date, has seen Warner Brothers display their stunning Harry Potter Wizarding World Wand installation and the 27-foot symbolic Knife Angel an iconic national monument against violence.





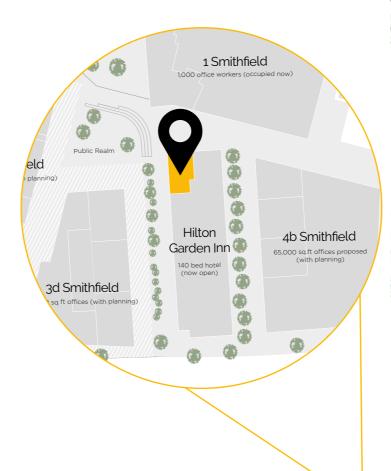
MSCP

SCHEDULE OF ACCOMMODATION

- High quality, shell specification
- Available for immediate occupation by way of a new, effectively full repairing & insuring lease for a term to be agreed
- Rent upon application
- Opportunity for outdoor seating
- Short and long term opportunities
- Pop-up/temporary opportunities



Floorplan of Potential Layout:



Retail/Leisure Unit	
Area (sq m)	Area (sq ft)
111	1,199



GET IN TOUCH



Richard Mounsey

E: richard@mounseysurveyors.co.uk

T: 01782 202 294

A development by:

Genr8

All enquiries:

MISREPRESENTATION ACT: Mounsey Surveyors act for themselves and for the vendors or lessors of this property, whose agents they are, give notice that: a) all particulars are set out as a general outline only for the guidance of intending purchasers or lessees and do not comprise any part of an offer or contract: b) all descriptions, dimensions, references to condition and necessary permissions for use and occupation and other details are given in good faith and are believed to be correct but any intending purchasers or tenants should not rely on them as statements or representations of fact but must satisfy themselves by inspection or otherwise as to the correctness of each of them. (c) no person in the employment of Mounsey Surveyors has any authority to make any representation of warranty whatsoever in relation to this property. Design by DS.EMOTION July 2022.

